INFOLINE

Central Depository Systems (Pvt) Ltd. Sri Lanka

March 2016



Operational Highlights of Central Depository Systems (Pvt) Ltd. of Sri Lanka (CDS) (A fully owned subsidiary of Colombo Stock Exchange)

> Tel: 2356456 Fax: 2440396 E-mail: <u>cds@cse.lk</u> Website: <u>www.cds.lk</u>

Operational Highlights of Central Depository Systems (Pvt) Ltd. of Sri Lanka (CDS) (A fully owned subsidiary of Colombo Stock Exchange) Tel: 2356456 Fax: 2440396 E-mail: cds@cse.lk Website: www.cds.lk

Operational Highlights							
Major Operations	Mar-16	Feb-16	Jan-16	Dec-15	Nov-15	Oct-15	Mar-15
New Accounts (No.)	1,437	1,140	1,307	1,606	1,505	1,962	2,122
Deposits (No.)	5,781	2,943	2,901	1,982	6,504	3,640	2,332
Withdrawals (No.)	3	0	1	2	4	3	3
Transfers (No.)	2,351	1,436	1,747	2,666	2,442	3,046	2,204
Trades (No.) - Equity	83,010	64,658	88,074	61,973	87,992	142,128	100,581
Trades (No.)-Closed End Funds	110	36	127	174	36	74	58
Market Days (No.)	20	19	19	21	19	21	21
Listed Companies (No.)	294	295	295	294	294	294	296
Participants (No.)	52	52	52	52	52	52	50

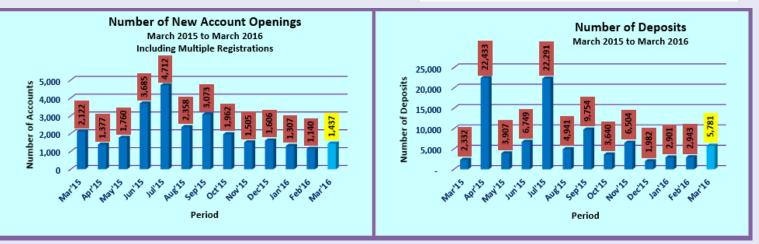
 Participants (No.)
 52
 52
 52
 52
 52
 52
 52
 50

 * Deposits in March 2016 include 5,330 direct deposits made due to Subdivisions, Right Issues, Initial public Offers and Capitalization of Reserves.
 2016

Comparative analysis on monthly basis

	Mar 16	Feb 16	Jan 16	Dec 15	Nov 15
New Accounts (No.)	26.05	-12.78	-18.62	6.71	-23.29
Deposits (No.)	96.43	1.45	46.37	-69.53	78.68
Trades (No.) - Equity	28.38	-26.59	42.12	-29.57	-38.09

	2016	2015	
	CUM	ALATIVE	
	JAN-MAR		
New Accounts (No.)	3,884	5,580	
Deposits (No.)	11,625	15,263	
Withdrawals (No.)	4	5	
Transfers (No.)	5,534	5,985	
Trades (No.) - Equity	235,742	379,988	
Trades (No.)-Closed End Funds	273	195	



eServices Enrollment	As at 31st Mar. 2016	Mar-16	As at 29th Feb. 2016
SMS	8,793	203	8,590
e-Statements	10,431	420	10,011



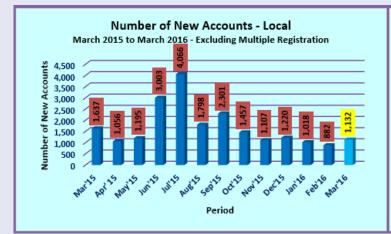
Number of CDS Accounts by Investor Category

De-Mat Accounts in CDS

	Mar-16	Feb-16	Jan-16	Dec-15	Nov-15	Oct-15	Mar-15
Local Individuals (No.)	584,717	583,619	582,763	581,775	580,601	579,535	564,943
Foreign Individuals (No.)	4,512	4,499	4,491	4,486	4,478	4,473	4,420
Local Companies (No.)	9,172	9,138	9,112	9,082	9,036	8,995	8,711
Foreign Companies (No.)	4,930	4,921	4,911	4,899	4,873	4,855	4,743
Total Excluding Multiple Registrations	603,331	602,177	601,277	600,242	598,988	597,858	582,817
Total De-Mat Accounts Including Multiple Registrations	790,847	789,410	788,270	786,963	785,357	783,852	764,924

De-Mat Account Categories as a Percentage against Total Registrations Excluding Multiple Registrations (%)

	Mar-16	Feb-16	Jan-16	Dec-15	Nov-15	Oct-15	Mar-15
Local Individuals (No.)	96.91	96.92	96.92	96.92	96.93	96.94	96.93
Foreign Individuals (No.)	0.75	0.75	0.75	0.75	0.75	0.75	0.76
Local Companies (No.)	1.52	1.52	1.52	1.51	1.51	1.50	1.49
Foreign Companies (No.)	0.82	0.82	0.82	0.82	0.81	0.81	0.81
Total							
Excluding Multiple Registrations	100.00	100.00	100.00	100.00	100.00	100.00	100.00



Number of New Accounts - Foreign March 2015 to March 2016 - Excluding Multiple Registrations





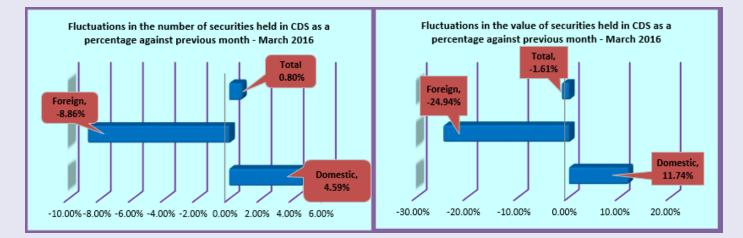
Value & Quantity of the Securities held in the CDS

Securities Held in Custody (Nos.)	Mar-16	Feb-16	Jan-16	Dec-15	Mar-15
Domestic	61,174,212,570	58,488,395,401	60,761,729,515	60,408,557,436	58,417,879,216
Foreign	20,932,459,413	22,967,665,701	20,481,890,156	20,474,857,761	20,577,622,187
Total	82,106,671,983	81,456,061,102	81,243,619,671	80,883,415,197	78,995,501,403

Comparative Analysis on Fluctuations(Change)	Mar-16	Feb-16	Jan-16
Domestic	4.59%	-3.74%	0.58%
Foreign	-8.86%	12.14%	0.03%
Total	0.80%	0.26%	0.45%

Securities Held in Custody (Rs.)	Mar-16	Feb-16	Jan-16	Dec-15	Mar-15
Domestic	1,888,374,990,398	1,689,991,316,046	1,968,253,620,493	2,117,385,190,375	1,984,314,578,530
Foreign	725,759,074,780	966,868,387,048	751,908,104,606	817,516,020,268	827,536,852,314
Total	2,614,134,065,178	2,656,859,703,094	2,720,161,725,098	2,934,901,210,643	2,811,851,430,844

Comparative Analysis on Fluctuations(Change)	Mar-16	Feb-16	Jan-16
Domestic	11.74%	-14.14%	-7.04%
Foreign	-24.94%	28.59%	-8.03%
Total	-1.61%	-2.33%	-7.32%

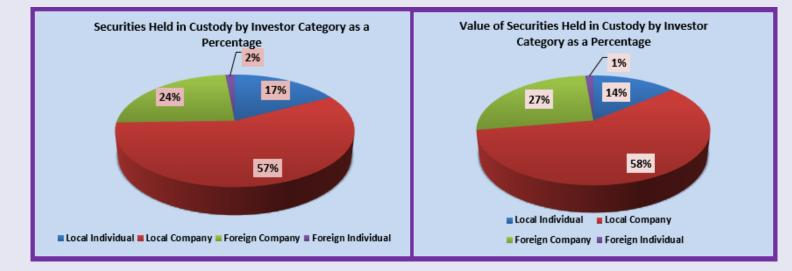




Value & Quantity of the Securities held in the CDS by Investor Category March 2016

Investor Category	Equity Holding	Corporate Debt Holding	Total Holding
Local Individual	14,020,805,380	143,486,710	14,164,292,090
Local Company	44,801,067,617	2,208,852,863	47,009,920,480
Foreign Company	19,685,907,137	17,577,133	19,703,484,270
Foreign Individual	1,226,205,504	2,769,639	1,228,975,143
Total	79,733,985,638	2,372,686,345	82,106,671,983

Investor Category	Equity Value	Corporate Debt Value	Total Value	
Local Individual	346,498,134,533.00	15,473,291,205.53	361,971,425,738.53	
Local Company	1,294,390,804,404.50	232,012,760,254.62	1,526,403,564,659.12	
Foreign Company	688,600,320,048.80	1,836,149,541.33	690,436,469,590.13	
	000,000,020,010,000	1,000,110,011,00	000,100,100,000,000	
Foreign Individual	35,017,706,437.20	304,898,753.11	35,322,605,190.31	
Total	2,364,506,965,423.50	249,627,099,754.59	2,614,134,065,178.09	

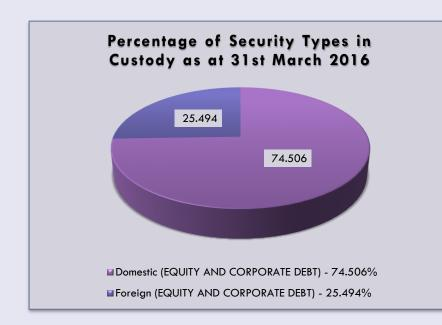




Holdings in CDS as at 31st March 2016

HOLDINGS	Equity	Corporate Debt	Total
Domestic	58,821,872,997	2,352,339,573	61,174,212,570
Foreign	20,912,112,641	20,346,772	20,932,459,413
MARKET VALUE	Equity	Corporate Debt	Total
Domestic	1,640,888,938,938	247,486,051,460	1,888,374,990,398
Foreign	723,618,026,486	2,141,048,294	725,759,074,780

	Quantity	Market Value(LKR)
Equity	79,733,985,638	2,364,506,965,424
Debentures	2,372,686,345	249,627,099,754





Domestic Foreign

99%

De-Mat Percentages of Securities

DE-MAT PERCENTAGE FOR EQUITY	95%
DE-MAT PERCENTAGE FOR CORPORATE DEBT	99%



Corporate Actions and New Listings

Number of Corporate Actions and New Listings – March 2016				
Warrant Conversion	Ascot Holdings PLC (1)	ASCO.N0000		
Share Swaps	Vidullanka PLC (1)	VLL.N0000		
	Hatton National Bank PLC (4)	HNB.N0000 (2)		
ESOPs		HNB.X0000 (2)		
	Commercial Bank of Ceylon PLC (1)	COMB.N0000		
	Commercial Bank of Ceylon PLC (2)	COMB.D0378		
		COMB.D0379		
Debenture IPOs	Singer (Sri Lanka) PLC (2)	SINS.D0380		
		SINS.D0381		
	DFCC Bank PLC (1)	DFCC.D0382		
Capitalization of Reserves	Bogala Graphite Lanka PLC (1)	BOGA.N0000		
Rights Issue	Nation Lanka Finance PLC (1)	CSF.N0000		